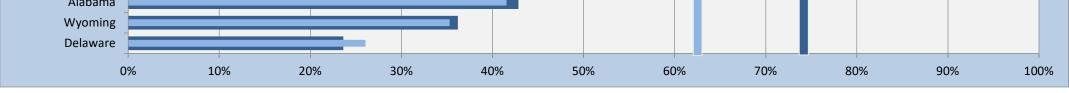
WIOA Programs Combined Obligation & Expenditure Rates through 6/30/18

(WIOA Adult, Dislocated Worker, and Youth)

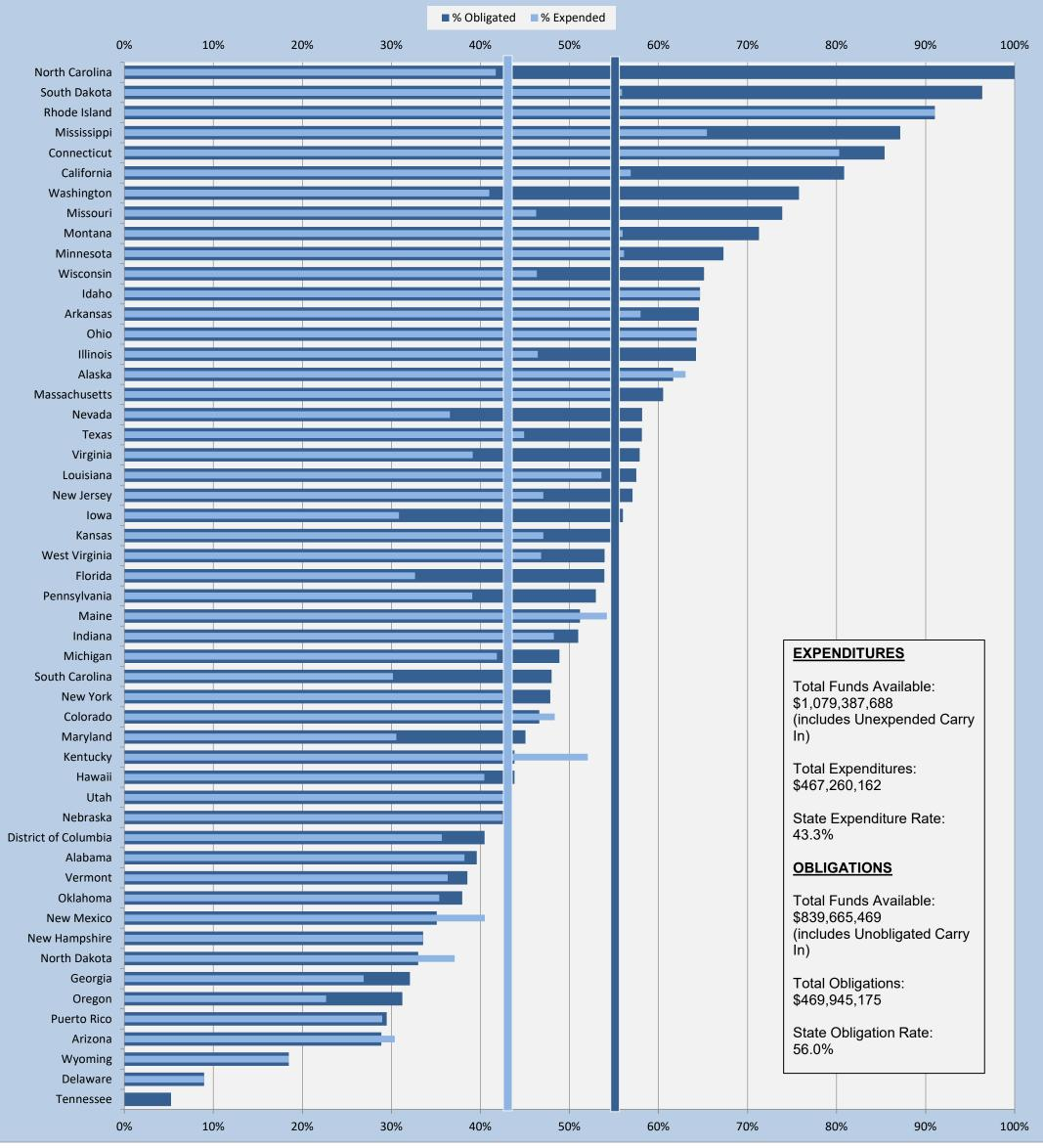
					% Obligated	% Expended					
	0%	10%	20%	30%	40%	50%	60%	70%	80%	90%	100%
North Carolina	1		1	1							
Indiana											
Mississippi											
Connecticut											
Montana						I					
Colorado											
Iowa	_										
Wisconsin	-										
Ohio	-										
Kansas	_										
Washington	_									•	
California	-										
Michigan	-										
Pennsylvania	-										
Missouri South Carolina	-										
Texas											
New Hampshire	-										
Illinois	_										
Minnesota	-										
Rhode Island											
Virginia	-										
Alaska	_										
Maine	-										
Hawaii	-					_					
Massachusetts											
New York											
Oregon											
Nevada			DITURES								
Vermont		Total Fu	nds Available:								
Utah		\$4,016,8									
West Virginia		(includes	Unexpended Ca	rry 📃							
Florida		ln)									
New Jersey	-	Total Ev	penditures:								
Tennessee	-	\$2,513,3	86,249								
Georgia	_										
Idaho	-	National	Expenditure Rate	:							
South Dakota	-	62.6%									
Arkansas	-	OBLIGA	TIONS					_			
Maryland	-										
Nebraska	-		nds Available:								
Louisiana	-	\$3,358,1 (includes	07,559 Unobligated Car								
District of Columbia	_	In)	Shopingatou Gall	y							
Kentucky	-										
New Mexico North Dakota	-	Total Ob	ligations:								
Oklahoma	-	\$2,505,6	47,294								
Arizona	-	National	Obligation Rate:								
Puerto Rico	-	74.6%	-								
Alabama	-										



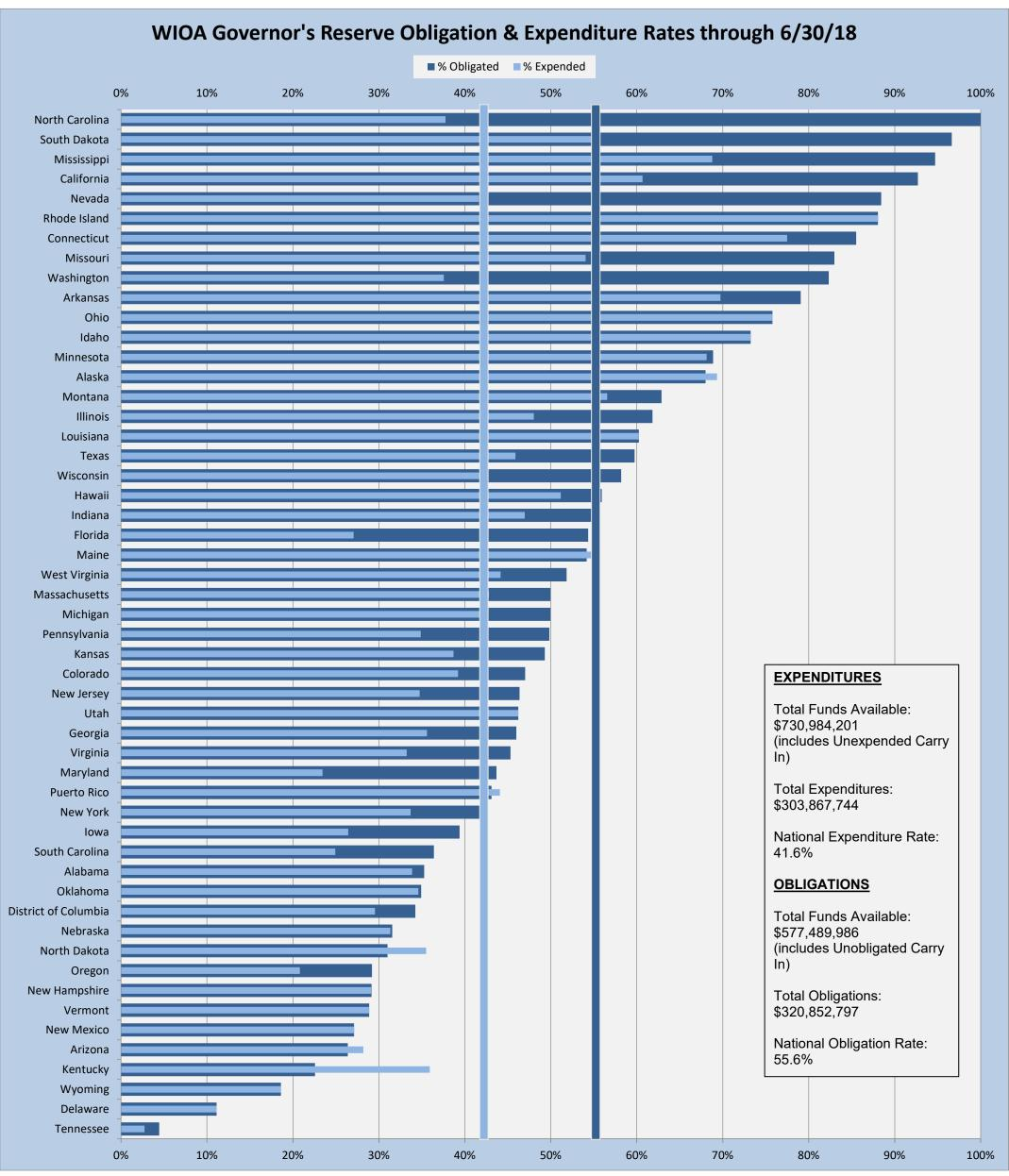
Note:

WIOA State Level Obligation & Expenditure Rates through 6/30/18

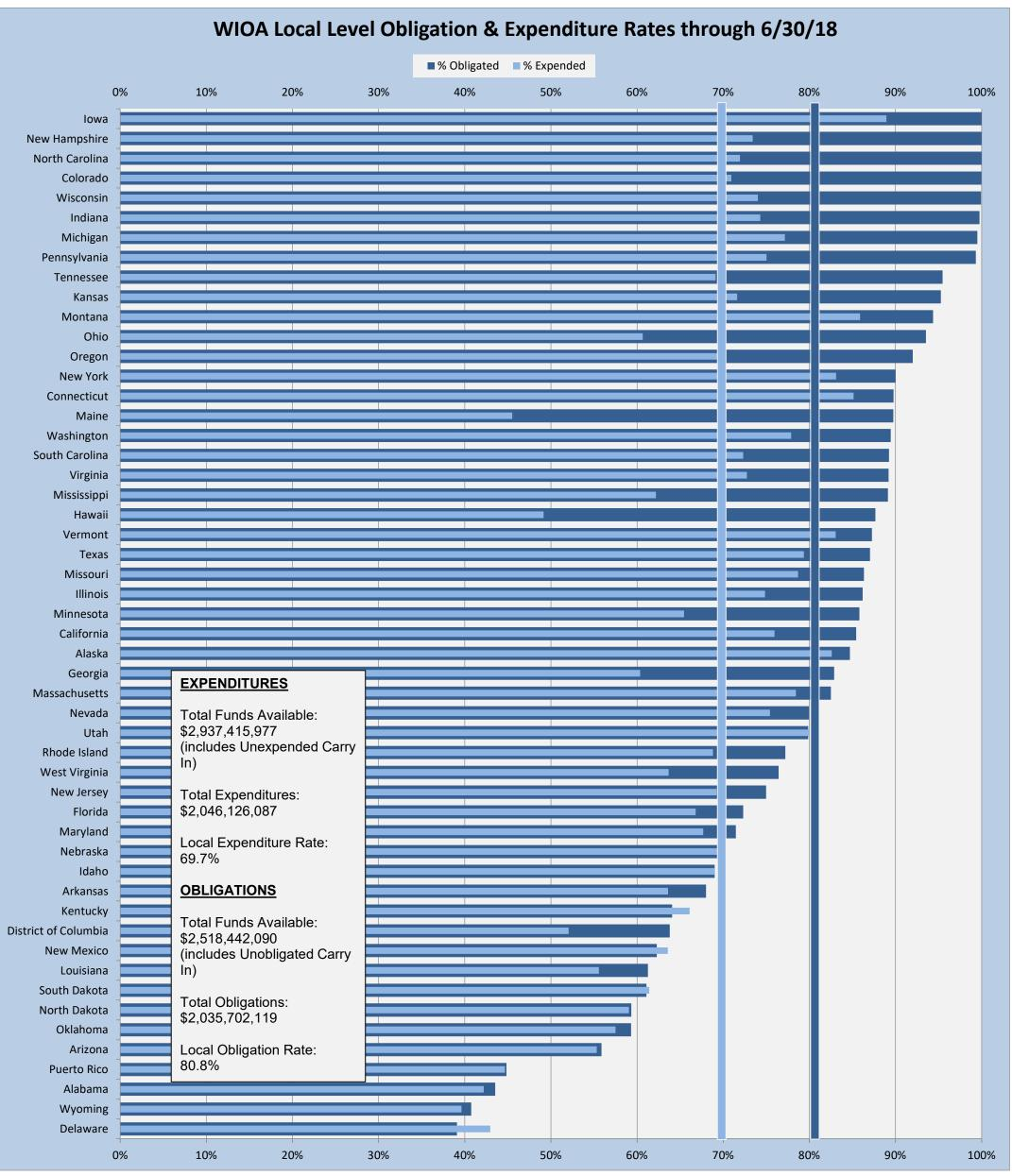
(Including State Rapid Response)



Note:



Note:



Note: