WIOA Programs Combined Obligation & Expenditure Rates through 6/30/17

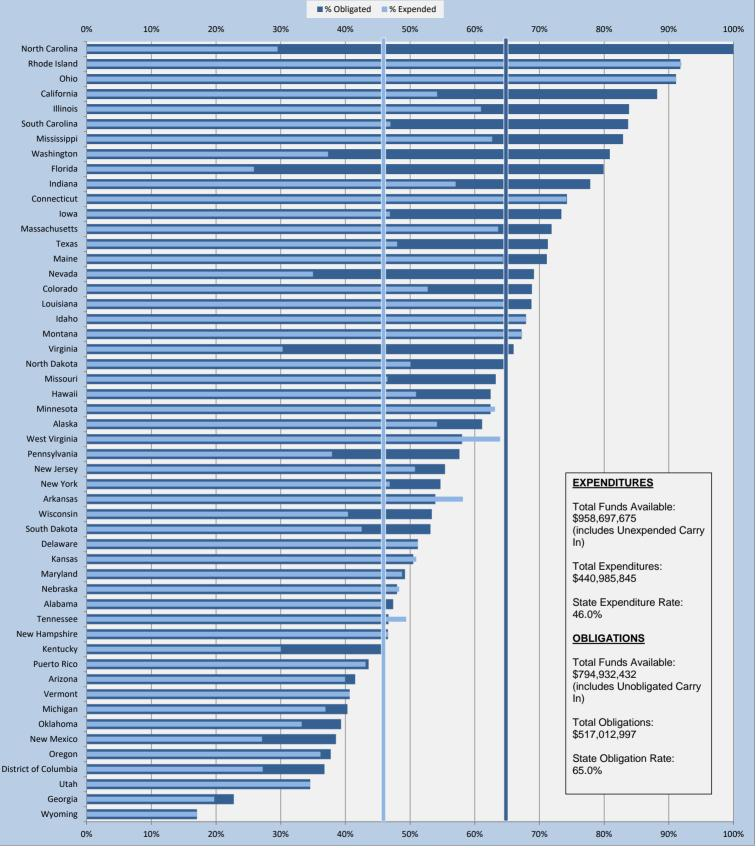
(WIOA Adult, Dislocated Worker, and Youth)

% Obligated % Expended 10% 50% 0% 20% 30% 40% 60% 70% 80% 90% 100% North Carolina Indiana Ohio Massachusetts lowa Colorado Minnesota Washington Mississippi Montana Maine Texas New Hampshire Illinois South Carolina California Pennsylvania Michigan Wisconsin Virginia Rhode Island Missouri New York Florida Connecticut Vermont Alaska West Virginia EXPENDITURES Oregon Kansas Total Funds Available: Tennessee \$3,875,845,989 New Mexico (includes Unexpended Carry In) Nevada Utah Total Expenditures: New Jersey \$2,533,638,906 Delaware National Expenditure Rate: Alabama 65.4% Louisiana Idaho **OBLIGATIONS** Maryland Total Funds Available: South Dakota \$3,262,654,276 Hawaii (includes Unobligated Carry Nebraska ln) Oklahoma **Total Obligations:** Kentucky \$2,579,627,080 North Dakota Arizona National Obligation Rate: Puerto Rico 79.1% **District of Columbia** Arkansas Georgia Wyoming 10% 20% 30% 40% 60% 70% 80% 90% 100% 0% 50%

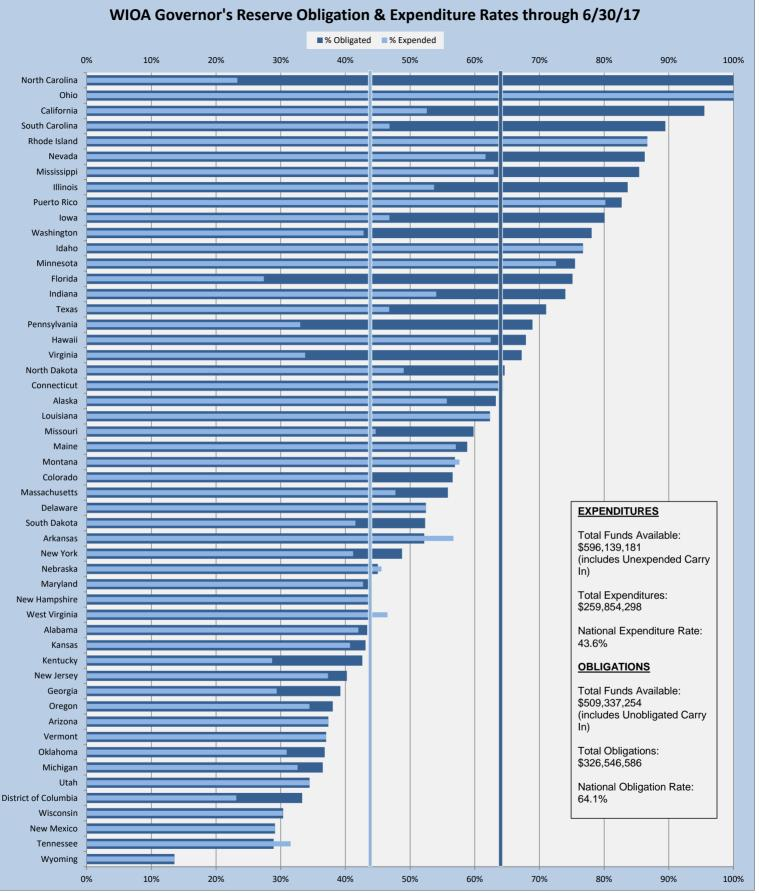
Note:

WIOA State Level Obligation & Expenditure Rates through 6/30/17

(Including State Rapid Response)

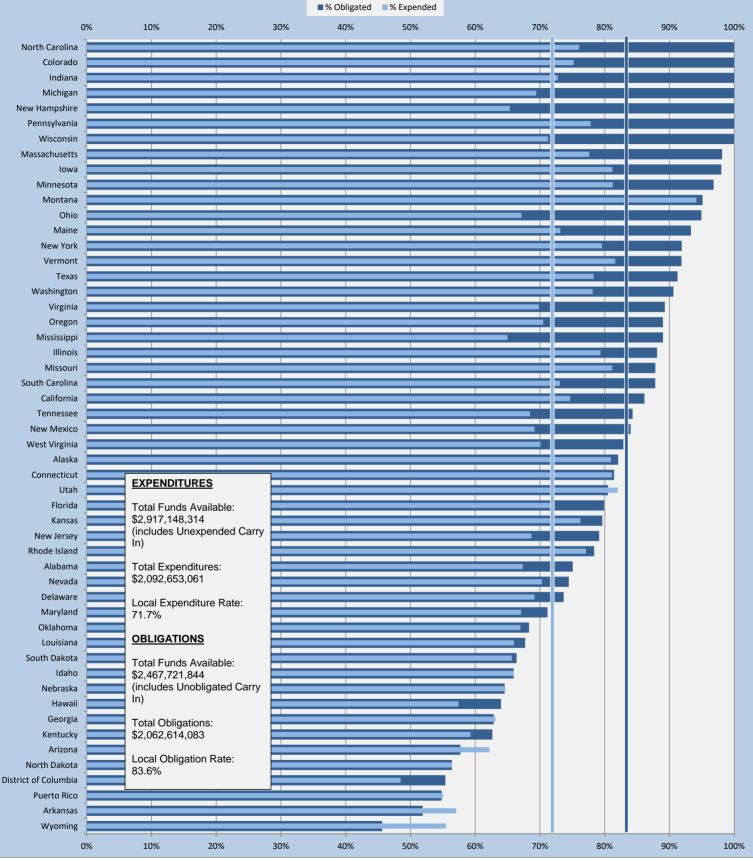


Note:



Note:

WIOA Local Level Obligation & Expenditure Rates through 6/30/17



Note: